

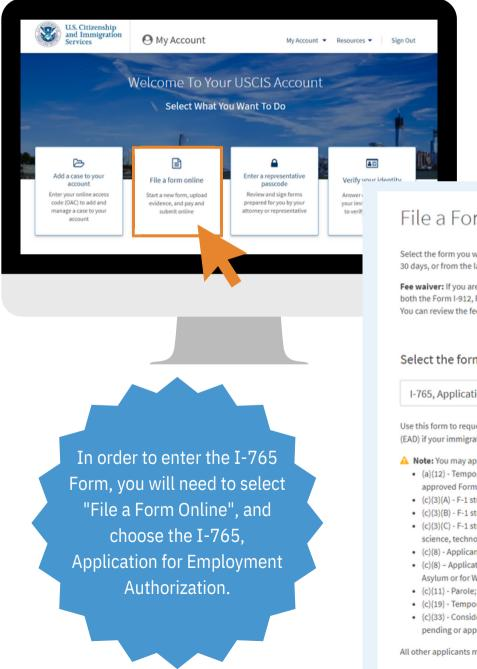
Pre- or Post-Completion OPT: Filing I-765 Online Guide

This guide is a useful tool for students applying for Pre-Completion OPT or Post-Completion OPT using the online application form with USCIS.

\*Please note that this guide is to help students with completing the Online I-765 Form with USCIS and should not be taken as legal advice.

\*\*It is very important that you do not submit your online I-765 Form without uploading your OPT Requested I-20 from ISSS.

### **\*\***Pre/Post Completion OPT Applications must be submitted to USCIS within 30 days of the I-20 issuance date, or by the end of the 60-day grace period, whichever comes first.



# File a Form

Select the form you want to file online. Once you start, we will automatically save your information for 30 days, or from the last time you worked on the form.

Fee waiver: If you are requesting a fee waiver, you cannot file online. You must file a paper version of both the Form I-912, Request for Fee Waiver and the form for the specific benefit you are requesting. You can review the fee waiver guidance at www.uscis.gov/feewaiver.

#### Select the form you want to file online.

I-765, Application for Employment Authorization

Use this form to request employment authorization and an Emplo (EAD) if your immigration status allows you to work in the United S

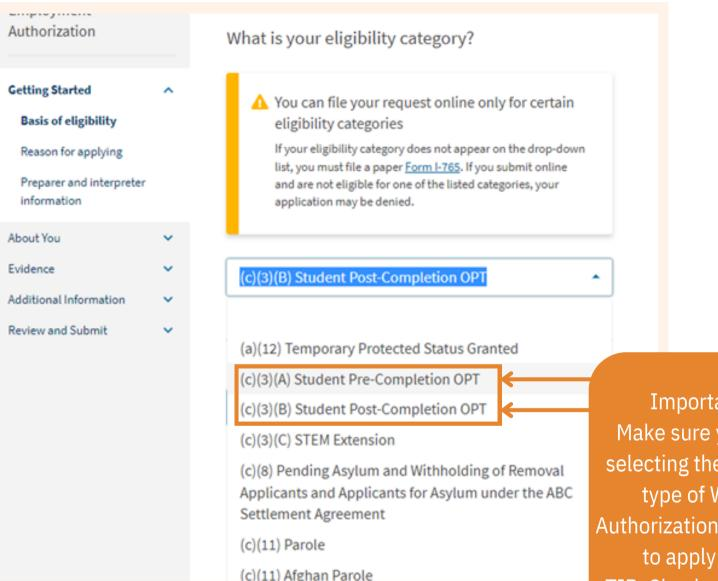
- morization Document
- A Note: You may apply online if your eligibility category is:
  - · (a)(12) Temporary Protected Status (You are submitting an initial Form I-821 or you have an approved Form I-821);
  - (c)(3)(A) F-1 student, pre-completion OPT;
  - · (c)(3)(B) F-1 student, post-completion OPT;
  - · (c)(3)(C) F-1 student, 24-month extension for STEM students (students holding a degree in science, technology, engineering, or mathematics);
- (c)(8) Applicants for Asylum under the ABC Settlement Agreement;
- . (c)(8) Application for Employment Authorization Based on Pending Form I-589, Application for Asylum or for Withholding of Removal;
- (c)(11) Parole;
- · (c)(19) Temporary Protected Status (You have a pending Form I-821); or
- (c)(33) Consideration of Deferred Action for Childhood Arrivals (DACA) (You must have a pending or approved Form I-821D in order to file Form I-765).

All other applicants must submit a paper Form I-765

Start form

# **Section 1: Getting Started**

# 1.1: Basis of Eligibility

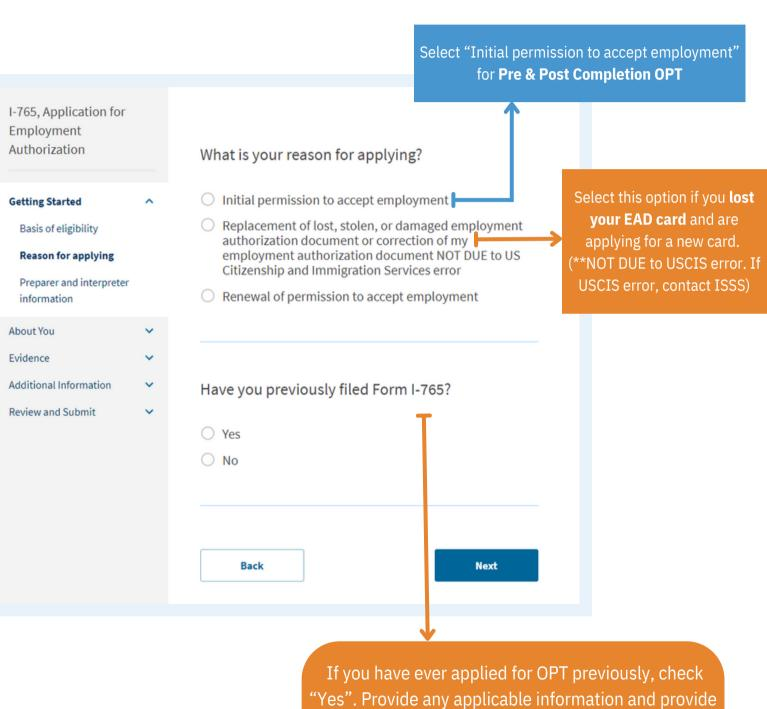


Important! Make sure you are selecting the correct type of Work Authorization you wish to apply for! TIP: Check page 2 of your I-20 to confirm if you are applying for Pre- or Post-Completion OPT.

# **Section 1: Getting Started**

Stevens Institute of Technology | ISSS Filing I-765 Online Guide Pg. 3

# 1.2: Reason for Applying



es". Provide any applicable information and provide your previous EAD information in the "Additional Information" section.

# 1.3: Preparer & Interpreter Information

Review and Submit

Select "No" if you are filing your I-765 yourself.

I-765, Application for Employment		
Authorization		Is someone assisting application?
Getting Started	^	-
Basis of eligibility		○ Yes
Reason for applying		No
Preparer and interpreter information		
About You	~	
Evidence	~	Back
Additional Information	~	

g you with completing this

Next

# Section 2: About You

### 2.1: Your Name

I-765, Application for
Employment
Authorization

Getting	S	tai	te	c
---------	---	-----	----	---

	ut	

#### Your name

Your contact information

Describe yourself

When and where you were born

Your immigration information

Other information

Evidence

Review and Submit

Additional Information

What is your current legal name?

Your current legal name is the name on your birth certificate, unless it changed after birth by a legal action such as marriage or court order. Do not provide any nicknames here.

Given name (first name)	Middle name

Family name (last name)

Have you used any other names since birth? Other names used may include nicknames, aliases and maiden names.

O Yes

O No

If you have used any other names for official purposes, you will need to provide all other names you have ever used, including aliases, maiden name, and nicknames.

Enter your names exactly as they appear on your Form I-20.

### 2.2: Contact Information

Provide your daytime telephone number, mobile number (if not already your daytime telephone number), and email address.

Please use your **personal email address** for your MyUSCIS Account usage, do not use your Stevens email address.

This is the address where you will receive all correspondence from USCIS. Please be sure that this address is valid for at least 4 months in the future. You may list a U.S. Post Office address (PO Box) if that is how you receive your mail. This cannot be the Stevens mailing address.

If you are using your own address, leave "In care of name" blank. If you use someone else's address, enter the person's name in item "In care of name".

Address line 2		$\checkmark$	Address line 1
Apartment, suite, u	nit, or floor		Street number and na
City or town	State	ZIP code	Address line 2
		Provide a 5 or 9-digit ZIP code.	
ls your currei physical add		ress the same as your	
<ul><li>Yes</li><li>No</li></ul>	<b>~</b>		If your mailing address i address, select "No info
			If your mailing address address, select "Yes" a
Back		Next	

Authorization		How may we contact you?
Getting Started	~	Daytime telephone number
About You		
Your name		Provide a 10-digit phone number.
Your contact infor	mation	Mobile telephone number (if any) This is the same as my daytime telephone number.
Describe yourself		
When and where yo born	ou were	
		Pro ide a 10-digit phone number.
Your immigration information		Email address
Other information		
Evidence	×	Example: user@domain.com
Additional Informatio	n 💙	
		What is your current U.S. mailing address? We will use your current mailing address to contact you throughout the
		application process. We may not be able to contact you if you do not provide a complete and valid address. Please provide a U.S. address only.
		In care of name (if any)
		Address line 1
		Street number and name
		Address line 2

s different from your physical and enter the required

is the same as your physical nd move to the next section.

Authorization

Getting Started About You Your name

Additional Information **Review and Submit** 

Evidence

Stevens Institute of Technology | ISSS Filing I-765 Online Guide Pg. 6

# 2.3: Describe Yourself 2.4: When and Where You Were Born

			I-765, Application for Employment Authorization		What is your gender?
			Getting Started	~	O Male
			About You	^	Female
			Your name		
			Your contact information		
			Describe yourself When and where you were		What is your marital status?
			born		⊖ Single
			Your immigration information		O Married
			Other information		O Divorced
			Evidence	~	Widowed
			Additional Information	~	
				~	
uthorization		What is your city, town, or village o	of birth?		Back
etting Started	~				
bout You	^				
Your name Your contact information					
Describe yourself		What is your state or province of bi	irth?		
When and where you we born	re				
Your immigration information					Please remember to
Other information					answer all questions
vidence dditional Information	* *	What is your country of birth?			accurately and review all information before
eview and Submit	Ť		•		submitting!
		What is your date of birth?			

Back

Next

2	2.5: Your Immigration Information	
I-765, Application for Employment Authorization	What is your country of citizenship or nationality? List all countries where you are currently a citizen or national.	
About You  Your name Your contact information	+ Add country	Use your I-94 number, which can be found here: www.cbp.gov/i94.
Describe yourself When and where you were born Your immigration information	What is your Form I-94 Arrival-Departure Record Number (if any)?	Use your I-94 information to complete this section. You may also
Other information       Evidence       Additional Information       Review and Submit	Provide an 11 character I-94 Number.	refer to your most recent I-94 stamp in your passport.
	When did you last arrive in the United States? List your arrival date, place of arrival, and status at arrival. Date of arrival (on or about) MM/DD/YYYY	What is the passport number of your most recently issued passport?
	Place of arrival  Status at last arrival	
		What is your travel document number (if any)?
	Input the information exactly as found in your passport.	If you used a travel document (not a passport) to travel to the United States, enter the travel document number here.
What is your current imn ategory?	nigration status or	What is the expiration date of your passport or travel document?
		MM/DD/YYYY
What is your Student and	Select the F-1 Category	What country issued your passport or travel
nformation System (SEV Ise the "Additional Information" sec	/IS) Number (if any)?	document?
EVIS numbers.	Enter your SEVIS ID number which can b	e
Provide a 10, 11, or 12-digit SEVIS nu	mber. found on the top left of your most recen Form I-20. If you were issued more that one SEVIS number, enter other SEVIS	t
Back	number(s) in the Additional Information section.	

Stevens Institute of Technology | ISSS Filing I-765 Online Guide Pg.8

## 2.6: Other Information Information

I-765, Application for Employment Authorization

Review and Submit

Getting Started	~	Ido	
About You	^	A-	
Your name		Provide a	
Your contact information	n	the syster digit so th	
Describe yourself			
When and where you we born	ere		
Your immigration information		What i Providing	
Other information		manage y	
Evidence	~	<u>certain p</u> can find t	
Additional Information	~		

#### What is your A-Number?

I do not have or know my A-Number.

rovide a 7, 8, or 9-digit number. If your A-Number is fewer than 9 digits, he system will automatically add zero(s) after the "A" and before the first igit so there is a total of 9 digits, for example: A-001234567.

#### Vhat is your USCIS Online Account Number?

Providing your unique USCIS Online Account Number (OAN) helps us manage your account. You may already have an OAN if you previously filed <u>certain paper forms</u> and received an Account Access Notice in the mail. You can find the OAN at the top of the notice; it is not the same as an A-Number.

I do not have or know my USCIS Online Account Number.

Provide a 12-digit Online Account Number.

If you were issued an EAD card, type or print it in this space. If you were issued more than one EAD card, enter A-Number (listed as the "USCIS #") listed on the most recent EAD card and provide all other numbers in Additional Information.

Otherwise, if you do not have an A-Number or if you cannot remember it, select the first option

You will only have a USCIS Online Account number if you previously filed an application using the USCIS online filing system. If you did not, then this is left blank.

Answer "Yes" if you have been issued a Social Security Number (SSN).

YesNo

If you do not have an SSN or need a replacement Social Security card and would like to be issued one (will arrive about 2-4 weeks after your EAD approval), answer "Yes" and complete any corresponding sections.

If you do not wish to be issued an SSN or a replacement Social Security card, answer "No".

# Do you want the SSA to issue you a Social Security card?

Next

Has the Social Security Administration (SSA) ever officially issued a Social Security card to you?

Yes

O No

Back

## **Section 3: Evidence**

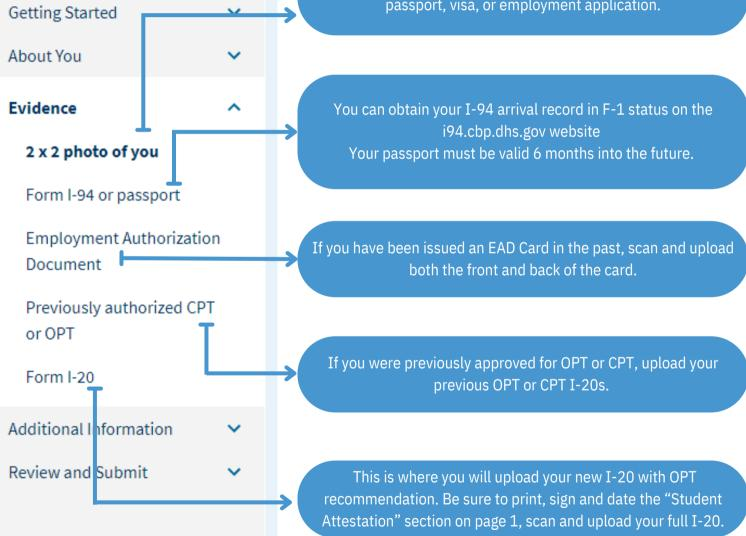
Stevens Institute of Technology | ISSS Filing I-765 Online Guide Pg.9

When uploading evidence, it is important to adhere to the USCIS Name Formatting guidelines and to save your photos as a .jpeg, .jnp, or .png file.

# I-765, Application for Employment Authorization

Visit the Department of State website for passport photo standards. Photos must be NEW and taken within 30 days of your OPT application. Do not use a copy of a photograph used for a previous passport, visa, or employment application.

NOTE: If filing for Pre-Completion OPT, you will also need to upload Proof of Enrollment for at least one academic year showing full-time enrollment. For assistance obtaining proof of enrollment, contact the Office of the Registrar.



# **Section 4: Additional Information**

I-765, Application for Employment Authorization Getting Started	~	Additional Information If you need to provide any additional information for any of your an the questions in this form, enter it into the space below. You should the questions that you are referencing.	
About You Evidence	* •	If you do not need to provide any additional information, you may this section blank.	Use this section if you have any previous Optional Practical Training (OPT)
Additional Information Additional information	^	Section Evidence	Approvals, Curricular Practical Training (CPT) Approvals, or any previous SEVIS
Review and Submit	~	Page Previously authorized CPT or OPT Question Previously authorized CPT or OPT Additional information	ID(s). Follow the sample format shown here.
		SAMPLE ONLY OPT Work Authorization N00123456789 07/01/2020-06/30/2021 Master's Save response Cancel	78/500

# Section 5: Review & Submit

Once you submit your payment information and the payment is received, USCIS considers your application \*\* OFFICIALLY SUBMITTED and you can no longer make changes or edits to your application.\*\*

This Fee is non-refundable whether you withdraw your application or if it is denied. For more information, please visit the USCIS website: https://www.uscis.gov/forms/paying-uscis-fees

> Upon submission, the form will prompt you to sign electronically. Make sure to review all information prior to payment and submission!!!

If your I-20 has been issued more than 30 days prior to your payment/submission date, DO NOT SUBMIT & contact the ISSS Office for a new I-20!!!

USCIS must receive your application before the end of the 60-day grace period!